# Brain, Behavior & Quantitative Science (BBQ) Application Instructions

#### For Admissions or Application related questions:

Katie Williams, Graduate Program Coordinator kfwilliams@ku.edu

#### **Before Applying**

- Please prepare to provide the following items for your application:
  - o Current Curriculum Vitae (C.V.) or Resume
  - Statement of Purpose
  - o Three (3) names of recommenders
  - List of relevant courses completed
  - Copies of official transcripts from all institutions attended
  - Potential Advisor choice in BBQ
  - English Proficiency Scores (Non-Native English Speakers)
  - Optional: GRE Scores

#### **Applying to the Program**

Applications are accepted generally from September-November 15<sup>th</sup> for the following Fall Semester admission.

#### **Accessing the Application**

- 1. Navigate to the KU Graduate Admissions webpage and click "Apply"
- 2. Select your status of application: Returning user (Click Log in) or First-Time user (Click Create an account). If you have not submitted an application to KU before Spring 2022, you will need to create an account.



### Applying to the University of Kansas

Thank you for your interest in the University of Kansas. Please follow the instructions below to begin or continue your application.

## Returning users: First-time users:

Log in to continue an application.

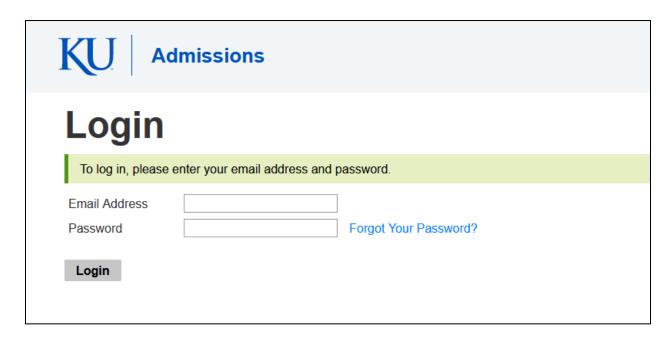
Create an account to start a new application.

If you encounter issues creating an account or logging into your existing account, please contact us:

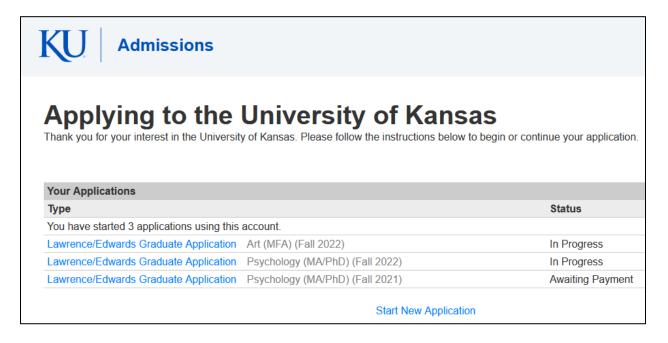
Lawrence/Edwards Campuses graduateadm@ku.edu 785-864-3140

KU Medical Center kumcadmissions@kumc.edu 913-945-7347

**3.** Once you have created an account, you may login to the application using your chosen email address and password.

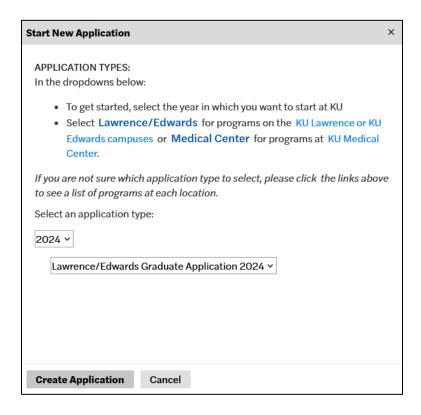


**4.** Once logged in, you will have the option of Starting a New Application or continuing work on a previous application. To open a previous application, click the title of the application.

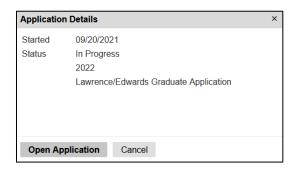


**5.** If starting a new application, Select "Start New Application" below your In-Progress applications. When selecting "Start New Application" you will be prompted to Select your application term. Once you have chosen a term

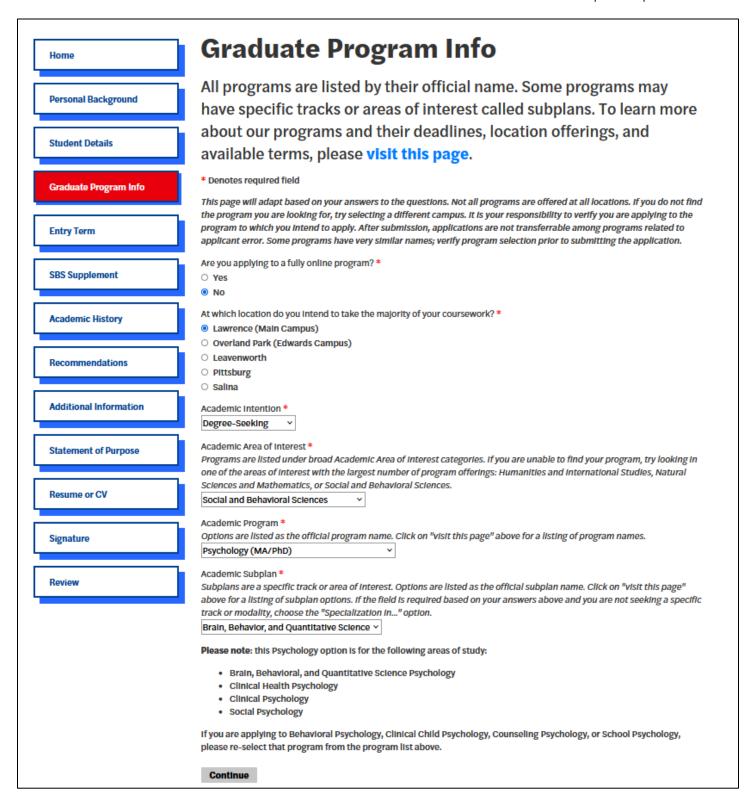
from the drop down, select Lawrence/Edwards Graduate Application and select Create Application from the pop-up to continue.



**6.** Once you select "Create Application" an application will be made and another pop-up will display. From this pop-up you can select "Open Application."



- **7.** This will open the application and you can begin completing your information or start where you ended your last session. Complete your information completely.
- **8.** Once you navigate to the Program Information section of the application, you will need to select your Academic Intention, Academic Area of Interest, Academic Program, and Entry Term. Your screen should appear similar to the screenshot below.



**9.** If you are interested in being nominated for a fellowship or scholarship, please be sure to select "Yes" for this question under Additional Information.

Are you interested in being nominated by your department for a fellowship or scholarship?  O Yes  O No	
--------------------------------------------------------------------------------------------------------	--

**10.** Complete the remaining sections of the application. If you need to leave the application for any reason, make sure you choose "Save for Later" at the end of the application to return to the "Home" screen.